


Portable Test Equipment

SOLUTIONS



www.airtel-atn.com

PORTABLE TEST EQUIPMENT

The implementation of the Data Link is one of the key methods to significantly reduce the congestion and improve safety in the air-ground voice channel. It increases Air Traffic Control (ATC) efficiency and capacity. Airtel ATN has specialised in data communications solutions for the aviation industry since 1993.

Airtel ATN's Portable Test Data Link solutions are in use by avionics manufacturers around the world.

HARDWARE

B RUNE AUSTREVALL

B RURE AUSTREVENT LITTLE

MTP

The Multi Test Platform (MTP) Test and Diagnostic Station combines the Mini-VDR with a PC, power supplies and control circuits to provide a fully portable testing and monitoring station.

MTP is built in a rugged carry case. All elements are situated on the main mounting plate which provides easy access for servicing and repair. It supports the hardware functionality required by, but not limited to, the VDB Generator and PVDL software applications.

The MTP is ruggedised with 4 or 8 hours of battery life enabling use in hangars. Airline Maintenance Operators use it to simulate ground Air Traffic Control Centre data. It monitors signal strength and tests ACARS, ATN – CPDLC and FANS aircraft.



ltem	Details			
Computer	Dell, Latitude E7450			
Mini-VDR	Mini-VDR P/N – 3101			
GPS	Garmin GPS18x			
Antenna	The unit has its own antenna with the option to connect an external antenna			
DC Power	MTP is powered by 14.4V Li-ion batteries. The unit has 2 battery slots enabling 4 or 8 hours operation. One or both batteries can be easily removed and stored. AC adapters are supplied for both the laptop and the MTP. The MTP has a dual internal battery charger.			
Case	Pelican 1500 carry-on case. Optional wheels and retractable handle			
Weight	11.88Kg (approx.) excluding accessories			
Dimensions	470 x 357 x 176mm			

MINI VDR

The Mini-VDR is a 50mW signal generator/signal detector-decoder and is a low power realisation of an ARINC 750 VDR. It detects and generates the VHF D8PSK and MSK encoded signals in the range 118.000 to 137.000 MHz. The Mini-VDR is integrated into the MTP platform and exchanges data via RS-232 or USB to the PVDL software application running on the MTPs integrated notebook PC. The Mini-VDR is powered by 12VDC provided by the MTP platform.

The Mini-VDR is situated on a mounting plate and is not visible during operation For monitoring purposes there are external LEDs on the mounting plate available representing Chan Busy and Operate.

The MTP is a complete ready-to-go system. However, both the Mini-VDR and software are available separately if required.



Item	Details					
Power	12V DC, 1.2A max, 600mA average					
Dimensions	80 x 80 x 265 mm					
Weight	1.2 kg					
Frequency	118.000 to 137 MHz					
Transmitter RF Power Emissions RF Mask	50mW (+17dBm) per RTCA/D0-224 per RTCA/D0-224					
Receiver Sensitivity Input Range Adj Channel Rejection	BER of 10-3 at -98dBm -107dBm to +7dBm 60dB min					
Interface I/O	ADS-ASIP via USB RF: 50 ohm BNC					

SOFTWARE

PVDL-ASA

PVDL–ASA is the VDL Mode 2 aircraft station emulation software with the addition of the full ARINC 618 POA aircraft implementation. In VDLM2 it establishes links with ground stations by first receiving in range Ground Station Information Frames (GSIFs), building a table of available ground stations and then initiating the link establishment procedure. The system is then available to exchange air-ground data under the control of the VDL Mode 2 protocols as defined by the ICAO SARPS and AEEC 631.

PVDL-AS also includes the complete AOA (ACARS over AVLC) message handling and protocol conformance as defined by ARINC 618.

PVDL-GS

PVDL-GS is the software application that emulates the operation of a VDL Mode 2 ground station. It transmits GSIFs, accepts links with aircraft systems and exchanges data under the control of the VDL Mode 2 protocols as defined by the ICAO SARPS and AEEC 631. It includes a fully integrated A618 protocol engine to support AOA (ACARS-over-AVLC) message handling and protocol conformance.

The PVDL-GS software application performs AVLC frame extraction and assembly, along with Reed-Solomon manipulation.

It controls all aspects of Mini-VDR behaviour including operating frequency, transmit power and MAC parameters.

PVDL is configurable to act as two individual ground stations and, in this mode conducts link handoff with the aircraft under test.

In Concurrent Mode, the PVDL ground station transmits ACARS MSK squitter uplinks - on an entirely different frequency. This option allows avionics under test to detect the presence of the VDL Mode 2 ground station based on its advertised presence in the squitter content.

PC.ACARS

POA (Plain old ACARS) is the industry standard ACARS protocol and as part of the PVDL-ASA package, runs as a separate PC.ACARS application on the MTP platform.

This is supplied as either an AEEC 618 equipped Ground Station (PC.ACARS-G) or Aircraft (PC.ACARS-A). PC.ACARS can be used actively - to participate in communications - or passively for monitoring and logging received data.

	String 🔝	- 1	422UA					* <u>*</u>						
u/D	Tine	Node	Address	ACX	L81.	81	Len	Text	ETX	P/#	55	50 1.	Shift%	ſ
D	161189		.UH-TJJ		HL	4	18	21PTY FALL	×	P	-88		1,8285	
DD	161119	H	.UH-031		HL.		219	D65CQF000902PE32 071 064 160 143 1554		2	-88		.0136	
5	161125	2 10	UH-OJK	NRK	H1 H1	5	219 219	D655TN869382F86ne V381 V364 V D65C0F888982F832 871 864 168 143 1554	B	5 5 5	-88		. 81 36	
Ď	161139		UH-OJK				219	D65C0P000902P832 071 064 168 143 1554	B	÷.	-87		.8136	
b	161140	2	UH-TAU			2	59	D096TN06738207852 071 064 168 143 1554	x				.8847	
D	161146	2	UH-OJH				219	D65CQF9889982PR32 871 864 168 143 1554	â	÷.			19126	
6	161155	2	UH-OJK		81	÷.	219	D65CQF000982PB32 871 864 168 143 1554	8	P.	-82		18151	
D	161156	2	UH-TJU	NUMBER	HL	2	219	1097TN069382FB 64 01**86 89 59	R	÷.	-84 -87 -86		0.0121	
D	161282	2	UH-OJH	NOT	111		219	D65C0F888982PE12 871 864 168 143 1554			-67		0151	
D	161227	2	UH-TAU	NRK	81		219	D09971N0693830788 09 2 6145	R	P	-86		10020	
D	161242	2	UH-TJU	NICK	811		219	D188TN8693#3FE8 6481 72 1	8	P	-83 -86	55 +6	0.0121	
D	161258		UH-TJJ	NRK	HL	1	219	D181TN8693#3#3#3 89 56 6481 72	8	P	-86		6,6678	
D	161328		JUH-TAJ	NAK	812	з	24	DISITMS6938DFDJ*PTV PAIL	х	P.	-91		1.0026303	
	161443	н	.UH-OJH	NRK	H1	1	219	D653QF000982P8927 973 984 5925 7257	B	P	-91 -89		1.0136	
	161452	n	.UH-OJM	NILK	HL	1	219	D6589F888982F8927 973 984 5925 7257	В	P	-88		0.0151	
	161459		.08+060	U		P		TY FAIL	х	P	-91		9,8325	
	161581		.UH-OJN	NRK	HL	2	219	D653QF000982P3927 973 984 5925 7257	1	P	-87 -86		1.0136	
	161589		.UH-OJM		H1	2	219	D65BQF000982P8927 973 984 5925 7257	B	P	-86		1.0136	
	161520		.UH-OJK		HL	2	219	D65EqF0009#2PE927 973 984 5925 7257	В	P	-87 -86		0.0136	
D	161622		.UH-OGJ	NRK	HL		288	D823QF8446818BTK01"8614 15APR83 MEL SY	x	÷	-86		.8363	
DD	161745	H	.UH-017	Ţ	¥.		3	AIL AIL	× .	÷	-74		1.0202	
6	862146	2	UH-OGI	HINK	No.		181	D0240F044681CBCLB1"0621 154PR03 MEL SY	÷.	ř.	-84		8362	
5	ALC: 11 ALC: 14	2	UH-TJJ		SD		13	2438TM8693436		5	-91		.8357	
6	862527	2	UH-TAU	x		2	10	2456TMM693	÷.		-91		. 01 32	
			.011-1-05	•				2500TM0693	2				.8196	

Facebook Currence Totale	Paranter Vene						
Tani C. CATTERTY 9. March 2010 C.	Pressure (12) (10) Imm Tang ILL Fer 100 100 100 100 Fer 100 100 100 100						
	1						

ATN CPDLC TEST TOOLS (GMT/GAT)

The Ground Manual Tool (GMT-ATN) provides a GUI for sending/receiving CM/CPDLC primitives. The ATC centre responds automatically to aircraft downlink messages. The automatic responses can be configured via a script.

- CM-Logon, CM-Contact, CM-Abort
- CPDLC Start, CPDLC End and CPDLC User Abort services
- Handles multiple aircraft on the ground side
- Supports standard and protected mode CPDLC
- Supports uplink and downlink message set specified in the EUROCAE ED-110B
- Supports single and concatenated uplink and downlink messages
- Supports Error Test Cases: invalid message sequences, invalid message identifiers or references, missing LACK and unsupported messages
- Automatic messages: automatic generation of messages with the possibility of configuring the transmission rate
- All uplink and downlink exchanges are logged for further analysis
- Supports ATN B2 (Version 1) and Sesar Version H

FANS CPDLC/ADS-C TEST TOOLS

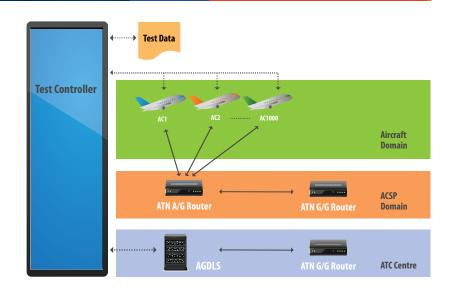
The GMT-FANS provides a HMI to send/receive AFN/CPDLC/ADS-C primitives.

- Automatic/manual AFN Logon Ack on reception of AFN Logon
- Builds and sends AFN contact
- Receives AFN Response/Complete messages
- Supports single and concatenated sequence of up to 5 downlink CPDLC messages
- Automatic/manual CPDLC connect request
- Automatic/manual selection of message identification, message reference and time stamp
- Supports uplink and downlink message set specified in document ED-100A
- AC Seg Fright AFM CPELC MARKAGE
 ALL STATE
 ALL

Logs all events

CPDLC MULTI-AIRCRAFT TEST CONTROLLER (GVS)

- Automation of system testing for one or several ATC systems
- Control of 1000 ATN/FANS aircraft
- Simulation of ATN/FANS network
- Emulation of a Ground ATC System independent of the System Under Test
- Support of several aircraft groups. This allows each group to act independently
- TCL script-driven interface



VDB/GBAS GENERATOR

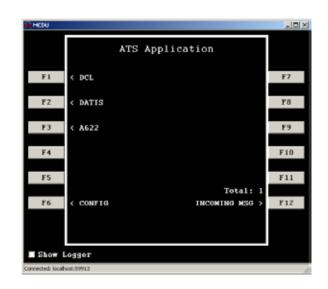
The VDB Generator is a software application that also utilises the D8PSK capability of the Mini-VDR hardware. It simulates a VDB/GBAS Ground Station by providing a versatile source of VDB messages to exercise message decoding in the aircraft VDR or MMR under test.

Depending on the test undertaken, the VDB Generator application provides the ability to construct fully compliant DO-246 data, or constructs data sequences designed to test the upper or lower level decoding.

VDB Generator facilitates DO-253 MOPS testing including: steady carrier, amplitude variation within allocated time slot, frequency, transmit power, symbol rate, corruption of CRC values.

D-ATIS/DCL AIRCRAFT STATION (ATS-A)

PC.ACARS-A/ATS-A is a test and development tool that can be used to monitor and test the operation of Air Traffic Services data over ACARS by decoding and displaying data transactions between air and ground for supported message types. It provides functionality similar to that of an aircraft for sending and receiving supported ATS messages. PC.ACARS-A/ATS-A requires an installation of PC.ACARS-A.



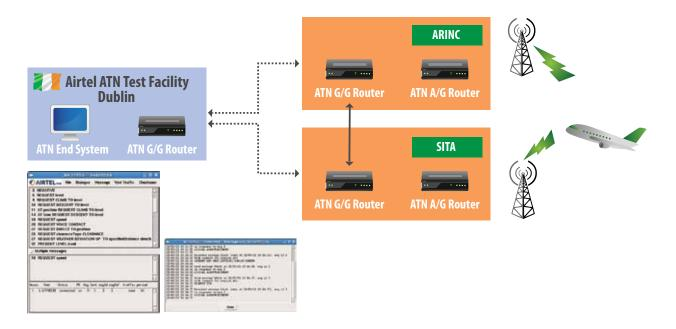
VMON (VDL MONITORING SYSTEM)

The VMON enables users monitor and log any VHF aeronautical band channel. It does this through the use of an Airtel ATN Mini-VDR. Users can observe the minimum, maximum and average signal levels as well as the type and amount of channel utilisation over a given time. The data is logged to a Comma Separated Value (CSV) file for post-analysis. A GPS module is used to track the time and position of the data collected within the log.

The VMON can also act as a Remote Monitoring Unit (RMU) and connect to the MOON Central Monitoring Server (CMS).

AIRTEL ATN CPDLC TEST SERVICE

NURA RUSARSVALLING



Airtel ATN provides a commercial CPDLC test facility in Dublin. Airtel ATN is the first commercial company in the world to provide this testing service to aircraft operators.

The CM/CPDLC test facility simulates two Air Traffic Control centres (TESTEIAT and TESTEIAU) connected to Rockwell Collins or SITA's ATN/VDL network. Airtel ATN's Test Facility tests CM and CPDLC including CPDLC hand off between ATC centres.

AIRTEL ATN

IS BURN AUSTRALIATION

Airtel ATN is an independent, Irish company dedicated to providing Data Link Solutions to the Aerospace Industry since 1993. Airtel ATN's solutions have been integrated with a number of different systems. The company is the only organisation to supply operational airborne and ground systems.

Airtel ATN provides a complete range of ATN compliant products for operational use and validation including:

- Air/Ground Data Link Server
- Air/Ground and Ground/Ground Routers
- Airborne ATN Router
- Airborne and Ground Test/Validation Suites
- MTP Multi Test Platform (including VDL Mode 2) and mini VDRs
- VDL Mode 2 Ground Station technology

AIRTEL ATN PORTABLE TEST EQUIPMENT CUSTOMERS











Contact

Europe Dublin office (HQ) Tel: + 353 1 284 2821 Fax: + 353 1 230 4610 Email: info@airtel-atn.com www.airtel-atn.com

USA

Washington Tel: +1 301 961 1571 Fax: +1 301 657 9776 Email: info@airtel-atn.com www.airtel-atn.com



www.airtel-atn.com

March 2016